



News Release

Purchasing Managers' Index[®]
MARKET SENSITIVE INFORMATION
EMBARGOED UNTIL 0930 (UK) / 0830 (UTC) July 22nd 2016

Markit Flash UK PMI®

UK economy contracts at steepest pace since early-2009

Key findings:

- Flash UK PMI Composite Output Index⁽¹⁾ at 47.7 (52.4 in June). 87-month low.
- Flash UK Services PMI Activity Index⁽²⁾ at 47.4 (52.3 in June). 88-month low.
- Flash UK Manufacturing PMI⁽³⁾ at 49.1 (52.1 in June). 41-month low.
- Flash UK Manufacturing PMI Output Index⁽⁴⁾ at 49.1 (52.9 in June). 40-month low.

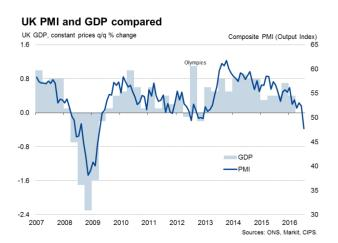
Data collected July 12-21

The UK economy opened the third quarter on a weak footing. Output and new orders both fell for the first time since the end of 2012, while service providers' optimism about the coming 12 months slumped to a seven-and-a-half year low.

The headline Markit Flash UK Composite Output Index — which is compiled using the same methodology as Flash PMI data published for the euro area, the United States and Japan — fell to 47.7 in July, its lowest reading since April 2009. Data were collected between July 12-21.

The weaker performance of the UK economy during July was especially striking when looking at the month-on-month movements in the index levels. The Composite Output and the Composite New Orders indices fell by 4.7 and 6.8 points respectively since June, the steepest drops registered in the series histories. The 10.4 point decline in the Services Business Expectations Index was also the largest on record.

Output and new orders fell in both the manufacturing and service sectors during July. A



number of firms linked this to ongoing uncertainty pre- and post-EU referendum, with reports especially prevalent among service providers.

The downturn in services was also more marked than that seen in manufacturing. Services activity and new orders both fell at the quickest rates in over seven years, with series-record month-onmonth drops in the respective index levels.

Manufacturing output and new orders both fell for the first times since the opening quarter of 2013. However, new export business rose for the second straight month and to the greatest extent for almost two years. This was mainly linked to the sharp drop in the sterling exchange rate.

The downside of the exchange rate was a steep rise in manufacturers' input prices, mainly due to higher import costs. The rate of purchase price inflation hit a five-year record, with the extent of the acceleration among the steepest in the survey history.





A similar uptick in service sector costs was not evident. The effects of rising fuel and other input prices at service providers were partially offset by subdued wage inflation, as employment in the sector fell slightly for the first time since December 2012. Manufacturers also reported job cuts, the seventh reduction in as many months.

Cost caution at manufacturers was not only reflected in hiring decisions, but also in the steepest reduction in purchasing activity since March 2013 and a further depletion of stock holdings. Meanwhile, weaker demand and depletion of backlogs of work in both sectors suggest further job losses may occur in coming months. The rate of decrease in overall outstanding business was a four-year record.

UK output prices rose during July, although the pace of increase was only mild and weaker than in the prior month. Service sector charges increased at the slowest rate since February. Factory gate price inflation reached a 23-month high as companies passed on part of the surge in purchasing costs.

Comments

Chris Williamson, Chief Economist at Markit, which compiles the survey:

"July saw a dramatic deterioration in the economy, with business activity slumping at the fastest rate since the height of the global financial crisis in early-2009.

"The downturn, whether manifesting itself in order book cancellations, a lack of new orders or the postponement or halting of projects, was most commonly attributed in one way or another to 'Brexit'.

"The one ray of light was an improvement in manufacturing export growth to the best for two years as the weak pound helped drive overseas sales, though producers also suffered the flip-side of a weak currency as import prices spiked higher.

"At this level, the survey is signalling a 0.4% contraction of the economy in the third quarter, though much of course depends on whether we see a further deterioration in August or if July

represents a shock-induced nadir. Given the record slump in service sector business expectations, the suggestion is that there is further pain to come in the short-term at least.

"With policymakers waiting to see hard data on the state of the economy before considering more stimulus, the slump in the PMI will provide a powerful argument for swift action."

David Noble, Group Chief Executive Officer at the Chartered Institute of Procurement & Supply:

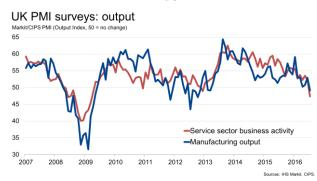
"The UK economy has suffered sharp falls in output and new orders following the EU referendum as uncertainty has taken hold. The overall pace of decline was the strongest since early-2009.

"Weaker sterling has driven a steep rise in input prices for manufacturers but there is a glimmer of positivity with the new exchange rate encouraging a rise in export orders. However, with a subdued global economy, it is not yet clear whether these opportunities will materialise in the long term.

"Supply chain managers must use this uncertainty to demonstrate what they do best – being agile, adaptive, sourcing the best goods and prices to steer their organisations successfully in the months and years ahead.

"The true extent of the impact of this uncertainty still remains to be seen next month. But with optimism in the UK's service sector at a seven-and-a-half year low, policymakers must take swift action to stop further decline amid political upheaval."

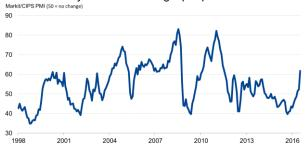
-Ends-

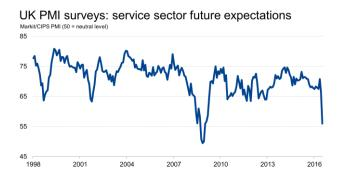






UK PMI surveys: manufacturing input prices





For further information, please contact:

For data queries, please call:

IHS Markit

Joanna Vickers Tel: +44 207 260 2234

Email: joanna.vickers@ihsmarkit.com

For industry comments, please call:

CIPS

Trudy Salandiak Tel: +44 1780 761576

Email: trudy.salandiak@cips.org

Note to Editors:

Final July data are published on August 1 for manufacturing and August 3 for services and composite indicators.

The Markit/CIPS UK Manufacturing PMI® is based on data compiled from monthly replies to questionnaires sent to purchasing executives in over 600 manufacturing companies. The Markit/CIPS UK Services PMI is based on data compiled from monthly replies to questionnaires sent to purchasing executives in over 650 services companies, covering transport & communication, financial intermediation, business services, personal services, computing & IT and hotels & restaurants. Both survey panels are stratified by Standard Industrial Classification (SIC) group and company workforce size, based on industry and company size contributions to GDP.

The UK Composite Output Index is a GDP-weighted average of the Manufacturing Output Index and the Services Business Activity Index. The July flash estimate is based on approximately 85% of expected total PMI survey responses and is designed to provide an accurate advance indication of the final PMI data.

The Purchasing Managers' Index® (PMI®) survey methodology has developed an outstanding reputation for providing the most up-to-date possible indication of what is really happening in the private sector economy by tracking variables such as sales, employment, inventories and prices. The indices are widely used by businesses, governments and economic analysts in financial institutions to help better understand business conditions and guide corporate and investment strategy. In particular, central banks in many countries (including the European Central Bank) use the data to help make interest rate decisions. PMI surveys are the first indicators of economic conditions published each month and are therefore available well ahead of comparable data produced by government bodies.

Markit do not revise underlying survey data after first publication, but seasonal adjustment factors may be revised from time to time as appropriate which will affect the seasonally adjusted data series. Historical data relating to the underlying (unadjusted) numbers, first published seasonally adjusted series and subsequently revised data are available to subscribers from Markit. Please contact economics@markit.com.

- 1. The Composite Output PMI is a weighted average of the Manufacturing Output Index and the Services Business Activity Index.
- The Services Business Activity Index is the direct equivalent of the Manufacturing Output Index, based on the survey question "Is the level of business activity at your company higher, the same or lower than one month ago?
- 3. The Manufacturing *PMI* is a composite index based on a weighted combination of the following five survey variables (weights shown in brackets): new orders (0.3); output (0.25); employment (0.2); suppliers' delivery times (0.15); stocks of materials purchased (0.1). The delivery times index is inverted.

 4. The Manufacturing Output Index is based on the survey question "Is the level of production/output at your company higher, the same or lower than one month ago?"

About IHS Markit (www.ihsmarkit.com)

IHS Markit (Nasdaq: INFO) is a world leader in critical information, analytics and solutions for the major industries and markets that drive economies worldwide. The company delivers next-generation information, analytics and solutions to customers in business, finance and government, improving their operational efficiency and providing deep insights that lead to well-informed, confident decisions. IHS Markit has more than 50,000 key business and government customers, including 80 percent of the Fortune Global 500 and the world's leading financial institutions. Headquartered in London, IHS Markit is committed to sustainable, profitable growth.

IHS Markit is a registered trademark of IHS Markit Ltd. All other company and product names may be trademarks of their respective owners © 2016 IHS Markit Ltd. All rights reserved.

About PMI

Purchasing Managers' Index® (PMI®) surveys are now available for over 30 countries and also for key regions including the eurozone. They are the most closely-watched business surveys in the world, favoured by central banks, financial markets and business decision makers for





their ability to provide up-to-date, accurate and often unique monthly indicators of economic trends. To learn more go to www.markit.com/product/pmi.

About CIPS

The Chartered Institute of Procurement & Supply (CIPS) is the world's largest procurement and supply professional organisation. It is the worldwide centre of excellence on procurement and supply management issues. CIPS has a global community of 118,000 in 150 countries, including senior business people, high-ranking civil servants and leading academics. The activities of procurement and supply chain professionals have a major impact on the profitability and efficiency of all types of organisation and CIPS offers corporate solutions packages to improve business profitability. www.cips.org

The intellectual property rights to the UK Flash PMI® provided herein are owned by or licensed to IHS Markit. Any unauthorised use, including but not limited to copying, distributing, transmitting or otherwise of any data appearing is not permitted without IHS Markit's prior consent. IHS Markit shall not have any liability, duty or obligation for or relating to the content or information ("data") contained herein, any errors, inaccuracies, omissions or delays in the data, or for any actions taken in reliance thereon. In no event shall IHS Markit be liable for any special, incidental, or consequential damages, arising out of the use of the data. Purchasing Managers' Index® and PMI® are either registered trade marks of Markit Economics Limited or licensed to Markit Economics Limited. IHS Markit is a registered trademark of IHS Markit Ltd.

If you prefer not to receive news releases from IHS Markit, please email joanna.vickers@ihsmarkit.com. To read our privacy policy, click here.

Page 4 of 4 © IHS Markit 2016 compiled by markit